Coupling connectors



Applications

Terminal

System Overview

Housing

Overview

Product

2/3/4/6/10/14 way sealed coupling housings for 2.8 mm terminals

Features

• 2-3-4-6-10 and 14 position housings available

Apex

- Single row 5.25 mm pitch for 2-3-4 position housings
- Double row 5.25 x 6.40 mm pitch for 6-10 and 14 position housings
- Circumferencial interface seal on female housing
- Rear sealing ensured by a
 pre-mounted grommet
- Terminal position assurance (T.P.A.)
- Connector position assurance (C.P.A.)
- Fastening clip available
- Mechanical polarization
- Several colour codings available

Performance characteristics

• Temperature range: from -40° C to +125° C

•	Contact	retention	force [.]	> 90 N
	COINACI	I ELEI ILIOI I	IUICE.	/ 30 14

- Contact insertion force: < 30 N
- Connector mating force: < 90 N



Construction

Housing material:	PA
 Interface seal: 	Silicone
• Rear grommet seal:	Silicone

Connector compatibility

- Usable terminals:
- Apex 2.8 mm female terminals
- Apex 2.8 mm male terminals

Click here to see APEX housings

Part Numbers	No. of position	Terminal size	Туре	Colour
54200206	2	2.8 mm	Female housing	Black
54200207	2	2.8 mm	Female housing	Light grey
54200212	2	2.8 mm	Female housing	Light green
54200233	2	2.8 mm	Male housing	Light green
54200210	2	2.8 mm	Male housing	Black
54200211	2	2.8 mm	Male housing	Light grey
54200308	3	2.8 mm	Female housing	Black
54200309	3	2.8 mm	Female housing	Light grey
54200310	3	2.8 mm	Female housing	Dark grey
54200311	3	2.8 mm	Female housing	Natural
54200312	3	2.8 mm	Male housing	Black
54200313	3	2.8 mm	Male housing	Light grey
54200314	3	2.8 mm	Male housing	Dark grey
54200315	3	2.8 mm	Male housing	Natural
54200409	4	2.8 mm	Female housing	Black
54200410	4	2.8 mm	Female housing	Light grey
54200411	4	2.8 mm	Female housing	Dark grey
54200412	4	2.8 mm	Female housing	Natural
54200413	4	2.8 mm	Male housing	Black
54200414	4	2.8 mm	Male housing	Light grey
54200415	4	2.8 mm	Male housing	Dark grey
54200416	4	2.8 mm	Male housing	Natural



Table of Content



Coupling connectors

No. of position



Colour

Applications

-

Apex

Part Numbers

2/3/4/6/10/14 way sealed coupling housings for 2.8 mm terminals

Terminal size

Туре

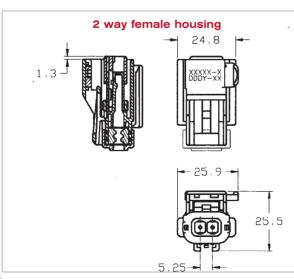
Terminal System Overview

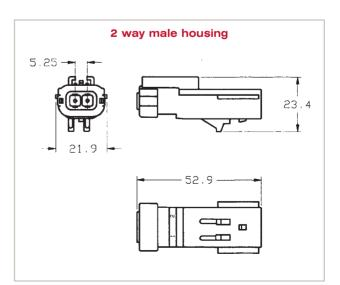


Overview

6 54200608 2.8 mm Female housing Black 54200609 6 2.8 mm Female housing Light grey Female housing 54200610 6 2.8 mm Dark grey 54200611* 6 2.8 mm Female housing Natural 54200612 6 2.8 mm Male housing Black 6 Male housing 54200613* 2.8 mm Light grey 54200614* 6 2.8 mm Male housing Dark grey Male housing 54200615* 6 2.8 mm Natural 54201009 10 2.8 mm Female housing Black 54201010 Female housing 10 2.8 mm Light grey 54201011 10 2.8 mm Female housing Dark grey 54201012 10 2.8 mm Female housing Light green 54201013* 10 2.8 mm Female housing Dark green 54201014* 10 2.8 mm Female housing Orange 54201015* 10 Female housing 2.8 mm Aqua 54201016 10 2.8 mm Male housing Black 54201017 10 2.8 mm Male housing Light grey 54201018 10 2.8 mm Male housing Light green 54201043 10 2,8 mm Female housing Light brown 54201042 10 2,8 mm Male housing Light brown 54201411 14 2.8 mm Female housing Black 14 54201412* 2.8 mm Female housing Light grey 54201413 14 2.8 mm Female housing Dark grey 54201414 14 2.8 mm Female housing Natural 14 54201415 2.8 mm Male housing Black 14 54201416 2.8 mm Male housing Light grey 54201417* 14 2.8 mm Male housing Dark grey 54201418* 14 2.8 mm Male housing Natural

Dimensional characteristics







Product Applications Apex





Terminal System

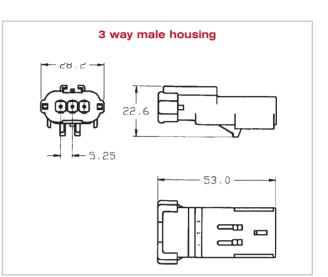
2/3/4/6/10/14 way sealed coupling housings for 2.8 mm terminals

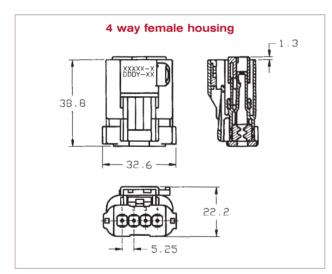
Dimensional characteristics

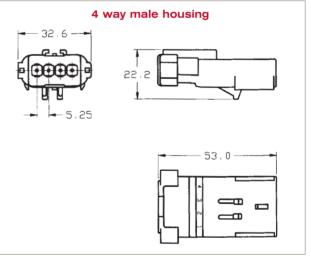


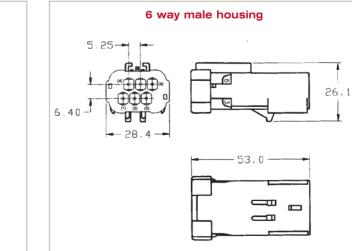
Housing Overview

3 way female housing









6 way female housing

Table of Content

Product Applications Coupling connectors





2/3/4/6/10/14 way sealed coupling housings for 2.8 mm terminals

Dimensional characteristics





Overview

